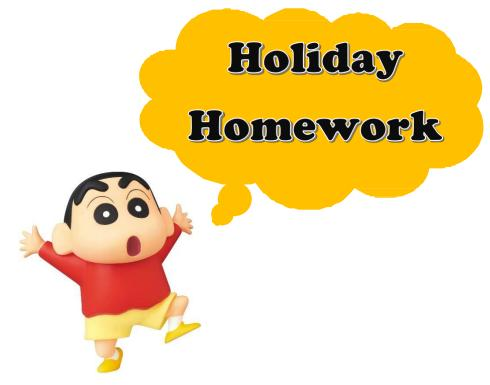
# **DELHI PUBLIC SCHOOL, JAMMU**

### SESSION - 2021-22

CLASS – III

### SUBJECT - ENGLISH



## **ACTIVITY 1**

You've read interesting stories in your Hindi story books. Choose your favourite story and retell the same in English. You can narrate the story as an audio file with voice modulation and sound effects or as a video using props of your choice.

### Video reference - https://youtu.be/yZxKkJQ4la4

**Methodology:** Please narrate the story first in Hindi and then translate it in English.

**Method of Submission:** You can narrate the story as an audio file or video using props of your choice (puppets/story cards etc).



# **ACTIVITY 2**

Use an online dictionary to find the meanings of these words of Indian origin.



Methodology: Use an online dictionary.

Method of Submission: A4 sheet

# **ACTIVITY 3**

Write a paragraph on the following topics:

- # My hobby
- # My pet dog

Method of Submission: A4 sheet

**#** Revise Subject & Predicate, Kinds of sentences, Nouns and their kinds.

**NOTE**: \*Send your work to your respective teachers here:

III- A, B, C, D to Ms. Anju (anjusurinderjammu@gmail.com)

III- E, F, G, H to Ms. Laxmi ( laxmijastolia@gmail.com)

III- I, J to Ms. Kamini ( kamnislaria@gmail.com)

III – K, L to Ms. Dhanakshi (<u>dhanakshiraizada15@gmail.com</u>)

\*Students must mention their name, class/ section in their holiday homework



### DELHI PUBLIC SCHOOL,

### JAMMU SESSION: (2021 – 22)

### **Holidays Homework**

CLASS: III

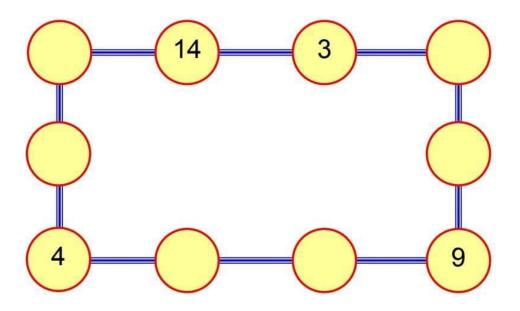
**SUBJECT: MATHS** 

### **MIND BAFFLERS**

PUZZLE - 1

Add up to 20

Using any whole numbers as many times as you like make each line of the rectangle add up to 20.

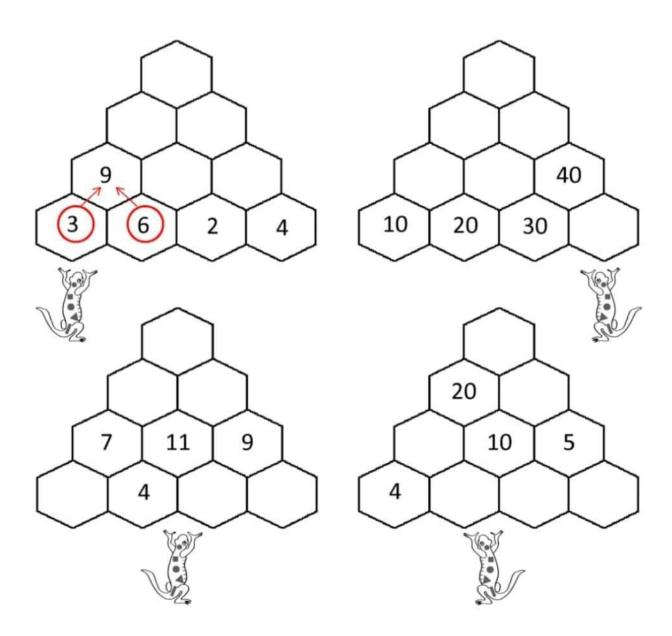


Can you find more than one way to do this?

Can you make up your own puzzle like this?

## PUZZLE- 2

Each hexagon is made by adding up the numbers in the two hexagons below it. Fill in the missing numbers in these puzzles.



### **PROJECT**

# Draw an abacus showing largest 4- digit number and smallest 4 – digit number with the help of beads.

### • PRACTICE THE FOLLOWING CONCEPTS NUMBERS AND MORE ABOUT NUMBERS

### • Learn Tables and do practice from 2 to 15.

#### Note :

1. After completing the home work, Send your answers here:

2. Section A to Section D - Malti Jamwal Jamwalmalti@gmail.com Section E to Section H- Vidushi Pandoh Vidushi.pandoh@gmail.com

Section I to Section L- Suman Bala

Suman.johar123@gmail.com

Students must mention their name, class/section and

# DELHI PUBLIC SCHOOL, JAMMU SESSION: 2021-22 HOLID&Y HOMEWORK


Class: III

Subject: Computer

#### ACTIVITY: TIME TO EXPLORE

Draw a Poster on 'Save the Earth' using Paint application. Save it on your computer system. Make this your wallpaper.

You can use any of the following symbols to create the poster.



NOTE:

Revise Lesson No- 1: The computer system Lesson No- 2: Computer software

# Send your Holidays Home Work to your respective teachers <u>here</u>: -

(Class III A- III H ) to Ms. Manmeet Kour

manmeetkou@gmail.com

(Class III I- III L) to Ms. Swati Gupta

Swatigpt000@gmail.com

# DELHI PUBLIC SCHOOL, JAMMU SESSION 2021-22

## SUMMER HOLIDAYS HOME WORK

CLASS : III.

SUBJECT:EVS









### <u>Here's what you need:</u>.

- Some old newspapers
- Glue
- Scissors
- Other decorative material
- Some water colours

With old newspapers you can make interesting and unique things. So grab some thrown away newspapers and magazines and explore your mind and make something creative out of waste.

Some pictures are also given for your guidance.

- Click pictures of craft you have made
- You have to paste these pictures in your scrapbook .

### 2. Revise chapter 4

# Send your holidays homework here

- Sections:A-D Ms.Rose Mary Email:rm5432g@gmail.com,
- Sections:E-H Ms.Meenu Gupta Email:<u>meenugupta33424@gmail.com</u>,
- Sections:I-L Ms.Radhika Gambhir

Email:<u>sandeeprainajammu@rediffmail.co</u> <u>m)</u>

Students must mention their name, class/ section