

Delhi Public School Jammu

Session: 2024-2025

Class:Pre-Nursery

Fun in Holidays

Subjects:

- 1) English
- 2) Number Concept
- 3) Pattern Writing



"Summer Vacations are starting today. All the kids are ready to play. Learning through play is the best way. Children shout Hip Hip Hurray"

"Learning is a treasure that will follow its owner everywhere"

Dear Parents and Students

As the holiday season approaches, we wish you all a joyful and restful break. While this time is perfect for fun and relaxation, it is also a wonderful opportunity for our young learners to explore, discover and be productive. To ensure our little ones continue to thrive both academically and creatively during summer months, we have prepared some engaging and enjoyable activities for them.

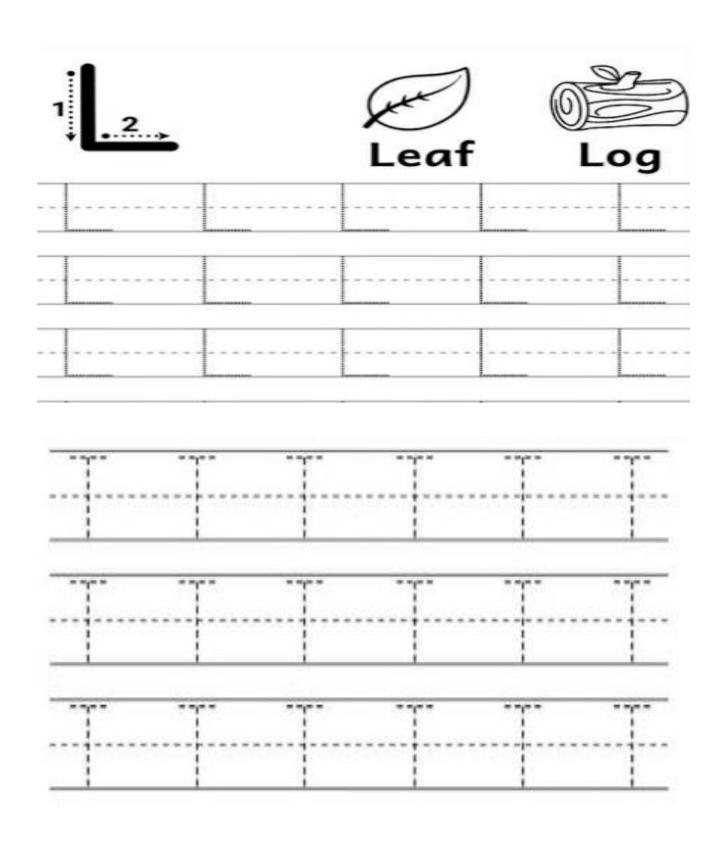
Our goal is to integrate learning with summer experiences, reinforcing the skills they have developed while encouraging curiosity and creativity.


The activities are varied and cover all the key areas. We recommend setting aside a regular time each day for your child to work on these activities. Read them simple stories, encourage them to draw, colour and make simple craft. To enhance their life skills, involve them in simple household chores like watering plants, arranging toys or helping in the kitchen. This will make them responsible and boost to their self-esteem. Encourage them to work at their own pace and provide support when needed. Keeping them engaged in creative activities will also reduce their screen time.

We wish you an enjoyable and fun-packed summer break! Remember to keep a bowl of water for your thirsty little friends.


Academic Coordinator

1.Trace the letters.







2.Colour the pictures beginning with letter L.



3. Colour the pictures beginning with letter T.




4. Colour the pictures beginning with letter I.

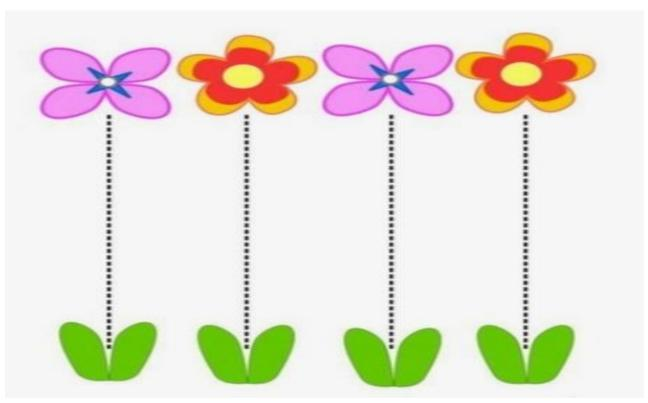


5. Match the same pictures beginning with letter H.




6.Trace the standing lines.



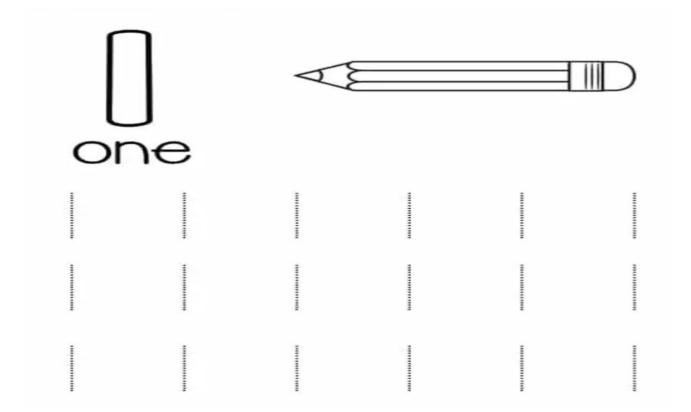


7. Trace the sleeping lines.

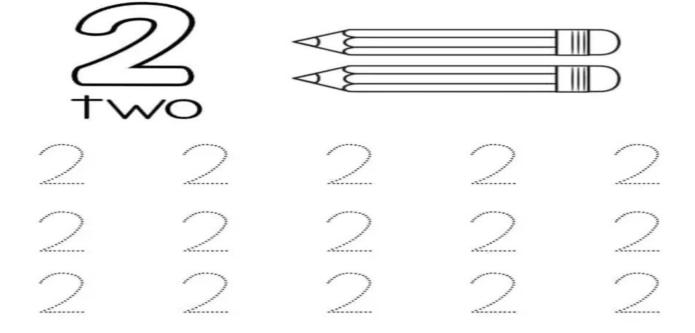




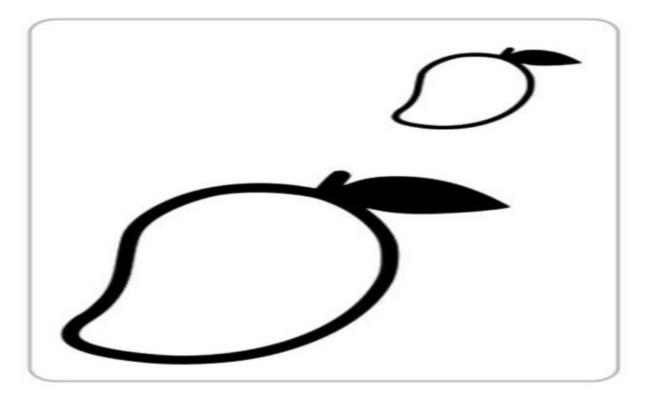
8. Trace and colour number 1.



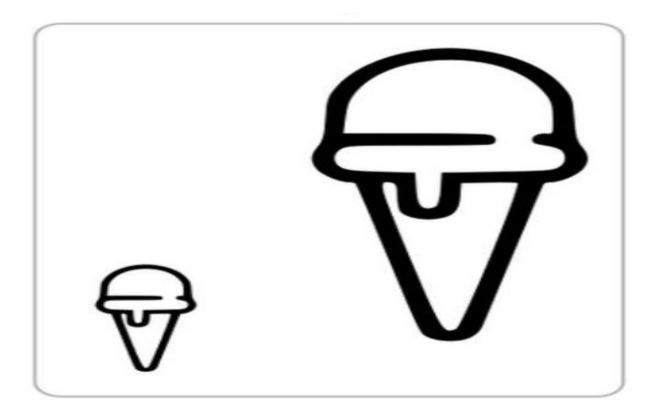
9. Trace and colour number 2.



10.Colour the bigger one.



11. Circle the smaller one.



PROJECT WORK

Tulip garden



Material Required:-Cardboard, white chart, fevicol, watercolor forks, crayons and cotton.

Step1:- Paste white chart on cardboard with the help of fevicol.

Step 2:- Paste cotton on the clouds.

Step 3:- Dip the forks in the poster colours and make flowers as shown in the picture. (under parent's supervision)

Step 4:- . Colour the stems with crayons.

Links for fine and gross motor activities

1.youtube.com/watch?v=IUY4NrPeHJY&feature=shared

2.youtube.com/watch?v=92IQuZ-6B0o&feature=shared

Kindly watch these links and help your child to perform these activities under your supervision and guidance.

Happy Holidays